
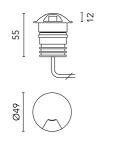
FLOS









Rho Cover 1 Beam

517023.0 - Inox

Round luminaire for installation on wall, ceiling or ground – recessed.

Configuration: turned aluminium body (EN AW-6060 alloy) with 15 micron anodizing for high resistance to corrosion. AISI 316L cap, open frame and cover. Diffuser: polycarbonate or methacrylate transparent or sandblasted (see the catalogue pages for reference).

Double layer coating for high resistance to corrosion: the aluminium components are painted with a double coat using powders which are compliant with QUALICOAT standards: a first layer of epoxy powder (with excellent chemical and mechanical resistance) and a second finishing layer of polyester powder (resistant to UV rays and atmospheric agents). The entire painting process of the aluminium fitting starts from components which have been sandblasted in advance to make the surface more porous and increase the adherence of the paint. Ares effects alkaline and acid washing to clean the surfaces completely, then rinses with demineralised water to remove any residue particles, subsequently a chemical conversion treatment is done to protect against rusting. Protection rating: IP67

In compliance with EN 60598-1 standards

Class of insulation: III

Installation: the luminaire is equipped with a piece of cable for an easy-to-make connection. In-ground version: the cable is integrated with an H20 STOP device. Rho is equipped with a dc/dc highly efficient resin-coated converter that removes electromagnetic interference and is protected against polarity reversal and sudden voltage peak. Outdoor use requires suitable flexible cables. Installation in solid surfaces requires a dedicated box for installation to be purchased separately, installation in panels is only possible with the version with springs. It is important to provide for the in-ground version a >200mm gravel layer or a drain system (for concrete surfaces) to ensure good drainage and to avoid water stagnation.

Parallel wiring

We recommend the use of a connection system with a protection degree greater than or equal to the protection degree of the luminaire.

During the installation and the maintenance of the fixtures it is important to be careful and avoid damages on the paint coating.

Damages on the coating exposed to outdoor conditions or water, could cause corrosion.

Chemical substances affect the anticorrosion covering protection.

Hauptspezifikationen

Leistung (W)	1.6	Halterungen	Boden, eingebaut
Systemleistung (W)	2.3	Umgebung	Außenbeleuchtung
CCT (K)	3000K		
CRI	80		
Nettolumen (lm)	11		


Optisch

Beleuchtungstyp	Direkt
LED-Typ	Leistungs-LED
Light distribution	Asymmetrisch
Optiktyp	Scheinwerfer mi
	großem
	Abstrahlwinkel



Isolationsklasse

Ш



Elektrisch

Frequenz (Hz)	50-60
Spannung (V)	12-24
Dimmbar	No
Treiber-Typ	nicht
	dimmbarer
Notfall	Ohne

Physikalisch

Farbe Inox

Note

Dimmbare Version auf Anfrage.

Rho Cover 1 Beam







Power Supply 20W 220÷240V/24Vdc lp67 147

Power Supply 50W 120÷240V/24Vdc lp67 155

Power Supply 10W 110÷240Vac/24Vdc lp20 87







Power Supply 10W 110÷240Vac/24Vdc lp67 175

Power Supply 8W 100÷240Vac/24Vdc 350mA lp20 150

Power Supply 100÷240Vac/ 8W at 24Vdc/ 6W at 350mA lp65 106







Box for Installation Rho 169

Power Supply 70W 220÷240V/24Vdc lp67 110

2 Way Terminal Block 2 Poles Ip68 H2O Stop 269