



Pan Dimmable 1-10V



504012-310.18 - Tiefbraun

Spotlight for installation on wall, ceiling and floor or as a bollard light.

Configuration: die-cast aluminium frame and cap, EN AB-47100 alloy (low copper content) and extruded aluminium structure/pole. Glass diffuser: transparent, fixed to the aluminium structure through a robotic gluing system. The wiring unit is fixed to the installation surface and is fully adjustable on the vertical axis, while the mitting unit is fixed to the wiring unit and has a +/- 135° rotation on the horizontal axis.

Double layer coating for high resistance to corrosion: the aluminium components are painted with a double coat using powders which are compliant with QUALICOAT standards: a first layer of epoxy powder (with excellent chemical and mechanical resistance) and a second finishing layer of polyester powder (resistant to UV rays and atmospheric agents). The entire painting process of the aluminium fitting starts from components which have been sand-blasted in advance to make the surface more porous and increase the adherence of the paint. Ares effects alkaline and acid washing to clean the surfaces completely, then rinses with demineralised water to remove any residue particles, subsequently a chemical conversion treatment is done to protect against rusting. Protection rating: IP65

In compliance with EN60598-1 standards

Class of insulation: I

Installation: wiring through two cable holders (5mm<Ø<9mm cable) and a quick connect terminal block. We recommend installation on a concrete basement or surface, directly with bolts or through a dedicated fixing plate (to be ordered separately). Outdoor use requires suitable flexible cables assuring the watertightness of the cable

During the installation and the maintenance of the fixtures it is important to be careful and avoid damages on the paint coating.

Damages on the coating exposed to outdoor conditions or water, could cause corrosion.


Chemical substances affect the anticorrosion covering protection.

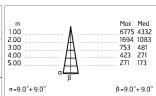
Hauptspezifikationen

Leistung (W)	12	Halterungen
Systemleistung (W)	15	
CCT (K)	3000K	Umgebung
CRI	80	
Nettolumen (lm)	1564	

Optisch

Beleuchtungstyp	Direkt
.ED-Typ	LED-Anordnung
ight distribution	Symmetrisch
Optiktyp	Medium





Decke, Erdboden,

Außenbeleuchtung

Wandoberfläche

Elektrisch

Notfall

Frequenz (Hz)	50-60	Isolationsklasse	
Spannung (V)	220-240		
Dimmbar	Yes		
Treiber-Typ	Elektronisch		


Ohne

dimmbar 1-10 V

Physikalisch

Farbe Tiefhraun

Pan Dimmable 1-10V



SPD (Surge Protection Device) 237