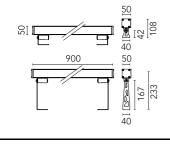
Ceiling and wall surface

Outdoor wet location









Outgraze 50 L 900 mm Dimmable DALI Forest Green

F021C37D012 - Forest Green

Luminaire for outdoor use for installation on the wall or ceiling with LED light source.

Central body in extruded aluminum, end cap in die-cast aluminum.

Optics made with constant pitch between the lenses to offer a homogeneous luminous flux even in case of multiple lamps installed in a continuous line.

High resistance external coating applied with a double layer of epoxy powders in accordance with the QUALICOAT standard. The first layer of epoxy powder gives chemical and mechanical resistance, the second finishing layer of polyester powder ensures resistance to UV rays and atmospheric agents.

The painted surfaces are treated with alkaline and acidic washes, then rinsed with demineralized water, subjected to a chemical conversion treatment to protect against oxidation.

Diffuser in extra clear transparent glass, and glued to ensure a watertight seal.

The installation of the product requires use of steel brackets, to be ordered separately.

Integrated 120/240V power supply. SMART version available upon request (power 11W - flux -50% lm). 1-10V dimmable version upon request.

Continuous Line In/Out H2O Stop Version: prewired H2O Stop Plug&Play connectors for an easy in line connection (connecting accessory to be ordered separately).

Mountings

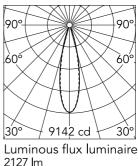
Environment

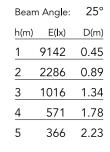
Main specifications

•	
Lamp category	LED
Power (W)	20
CCT (K)	3000K
CRI	80
Net lumen (lm)	2127

Optical

Lighting type LED type Light distribution Optical type Beam angle (°) Beam angle C90-270 (°) Direct Power I FD Symmetric Medium 29 29





2127 lm

Electrical			
Frequency (Hz) Dimmable Driver Driver type	50-60 Yes Integrated Dimmable DALI 1	Insulation class	I
Emergency	Without		
Physical			
Color Orientation Weight (kg) Length (mm)	Forest Green Adjustable 3.30 900		

Note

We recommend using a connection system with a degree of protection greater than or equal to the degree of protection of the luminaire.

During the installation and the maintenance of the fixtures it is important to be careful and avoid damages on the paint coating.

Damages on the coating exposed to outdoor conditions or water, could cause corrosion.

Chemical substances affect the anticorrosion covering protection.

For LED fixtures, there is evidence that most of the damages are connected to electrical effects related to the insulations, which cause destructive electrical discharges

These effects are frequently caused by:

• over voltage coming from the mains' network where fixture is connected.

• electrostatic discharge (ESD) coming from the environment.

The use of a protective device against the overvoltage on the electrical installation is warmly suggest this helps to reduce the intensity of some of these phenomenon and prevent irreversible damages. The selection of the type of device to be used must be adjust on the electrical plant.

Outgraze 50 L 900 mm Dimmable DALI Forest Green







Cap for panel (on the fixtures) plug connector 4-5 poles F021Z070000 4 way junction box 5 poles IP68 (6-14 mm cables) F990C030000

5-pole plug&play connector + 5-pole cable, 5000 mm length. F021Z060000







Plug&play connector 5 poles F021Z040000 Double 5-pole plug&play connector + 5-pole cable, 600 mm length. F021Z050000 One pair of short brackets L 80 mm. Deep Brown F1203018



One pair of long brackets L 200 mm. Deep Brown F1204018