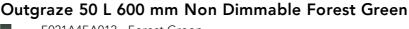
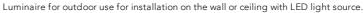
Ceiling and wall surface

Outdoor wet location





F021A4FA012 - Forest Green



Central body in extruded aluminum, end cap in die-cast aluminum.

Optics made with constant pitch between the lenses to offer a homogeneous luminous flux even in case of multiple lamps installed in a continuous line.

High resistance external coating applied with a double layer of epoxy powders in accordance with the QUALICOAT standard. The first layer of epoxy powder gives chemical and mechanical resistance, the second finishing layer of polyester powder ensures resistance to UV rays and atmospheric agents.

The painted surfaces are treated with alkaline and acidic washes, then rinsed with demineralized water, subjected to a chemical conversion treatment to protect against oxidation.

Mountings

Environment

Diffuser in extra clear transparent glass, and glued to ensure a watertight seal.

LED

14.50

4000K 80

1377

The installation of the product requires use of steel brackets, to be ordered separately.

Integrated 220/240V power supply. SMART version available upon request (power 10,5W - flux -50% lm).

Standard Version: 1000 mm lenght prewired cable (connecting accessory to be separately ordered).

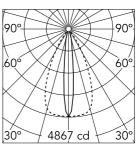




Lamp category Power (W) CCT (K) Net lumen (lm) Optical

Main specifications

Lighting type Direct LED type Power LFD Light distribution Asymmetric Optical type Elliptical Beam angle (°) 13 Beam angle C90-270 (°) 53



Luminous flux luminaire 1377 lm

Insulation class

Bean	13°	
h(m)	E(lx)	D(m)
1	4867	0.22
2	1217	0.44
3	541	0.66
4	304	0.88
5	195	1.10

8]	//	108 108 108
	600	 50
	//	167 167 233

50

757	IΡ	IK	
	66	07	C C BLIPTICAL -

Electrical

Physical

Frequency (Hz) 50-60 Dimmable No Driver Integrated Driver type Non Dimmable **Emergency** Without

Color	Forest Green
Orientation	Adjustable
Weight (kg)	2.55
Length (mm)	600

Note

We recommend using a connection system with a degree of protection greater than or equal to the degree of protection of the luminaire.

During the installation and the maintenance of the fixtures it is important to be careful and avoid damages on the

Damages on the coating exposed to outdoor conditions or water, could cause corrosion.

Chemical substances affect the anticorrosion covering protection.

For LED fixtures, there is evidence that most of the damages are connected to electrical effects related to the insulations, which cause destructive electrical discharges

These effects are frequently caused by:

- over voltage coming from the mains' network where fixture is connected.
- electrostatic discharge (ESD) coming from the environment.

The use of a protective device against the overvoltage on the electrical installation is warmly suggest this helps to reduce the intensity of some of these phenomenon and prevent irreversible damages. The selection of the type of device to be used must be adjust on the electrical plant.

Outgraze 50 L 600 mm Non Dimmable Forest Green







3/4 way terminal block 4 poles IP68 H2O stop. (ø5,5÷12mm cable) F990C010000 2 way terminal block 4 poles IP68 H20 stop. (ø5,5÷12mm cable) F990C00A000

One pair of long brackets L 200 mm. Deep Brown F1204018





One pair of short brackets L 80 mm. Deep Brown F1203018 4 way junction box 5 poles IP68 (6-14 mm cables) F990C030000