

Outgraze 50 L 1200 mm Non Dimmable Black

F021C24A030 - Black

Luminaire for outdoor use for installation on the wall or ceiling with LED light source. Central body in extruded aluminum, end cap in die-cast aluminum. Optics made with constant pitch between the lenses to offer a homogeneous luminous flux even in case of multiple lamps installed in a continuous line.

High resistance external coating applied with a double layer of epoxy powders in accordance with the QUALICOAT standard. The first layer of epoxy powder gives chemical and mechanical resistance, the second finishing layer of polyester powder ensures resistance to UV rays and atmospheric agents.

The painted surfaces are treated with alkaline and acidic washes, then rinsed with demineralized water, subjected to a chemical conversion treatment to protect against oxidation.

Diffuser in extra clear transparent glass, and glued to ensure a watertight seal.

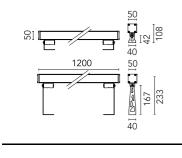
13

The installation of the product requires use of steel brackets, to be ordered separately.

Integrated 220/240V power supply. SMART version available upon request (power 18,5W - flux -50% lm).

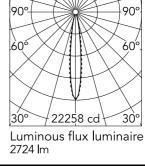
Continuous Line In/Out H2O Stop Version: prewired H2O Stop Plug&Play connectors for an easy in line connection (connecting accessory to be ordered separately).

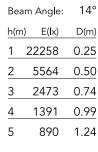






	1 2			
Main specifications				
Lamp category Power (W) CCT (K) CRI Net lumen (lm)	LED 27 2700K 80 2724	Mountings Environment	Ceiling and wall surface Outdoor wet location	
Optical				
Lighting type LED type Light distribution Optical type Beam angle (°)	Direct Power LED Symmetric Spot 13	90°	90° 60°	Beam Angle: h(m) E(lx) 1 22258





Electrical 50-60 Without Frequency (Hz) Emergency Voltage (V) 220-240 Insulation class Dimmable No Integrated Driver Driver type Non Dimmable Physical Color Black Orientation Adjustable Weight (kg) 4.31 Length (mm) 1200

Note

Beam angle C90-270 (°)

We recommend using a connection system with a degree of protection greater than or equal to the degree of protection of the luminaire

During the installation and the maintenance of the fixtures it is important to be careful and avoid damages on the paint coating

Damages on the coating exposed to outdoor conditions or water, could cause corrosion.

Chemical substances affect the anticorrosion covering protection.

For LED fixtures, there is evidence that most of the damages are connected to electrical effects related to the insulations, which cause destructive electrical discharges

These effects are frequently caused by:

• over voltage coming from the mains' network where fixture is connected.

• electrostatic discharge (ESD) coming from the environment.

The use of a protective device against the overvoltage on the electrical installation is warmly suggest this helps to reduce the intensity of some of these phenomenon and prevent irreversible damages. The selection of the type of device to be used must be adjust on the electrical plant.

Outgraze 50 L 1200 mm Non Dimmable Black







Plug&play connector 4 poles F021Z010000

One pair of short brackets L 80 mm. Black F1203030

4 way junction box 5 poles IP68 (6-14 mm cables) F990C030000







3/4 way terminal block 4 poles IP68 H2O stop. (ø5,5+12mm cable) F990C010000 2 way terminal block 4 poles IP68 H20 stop. (ø5,5÷12mm cable) F990C00A000 One pair of long brackets L 200 mm. Black F1204030



Double 4-pole plug&play connector + 3-pole cable, 600 mm length. F021Z020000





Cap for panel (on the fixtures) plug connector 4-5 poles F021Z070000 4-pole plug&play connector + 3-pole cable, 5000 mm length. F021Z030000