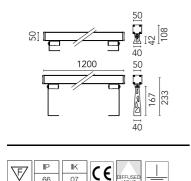
Ceiling and wall surface

Outdoor wet location







Outgraze 50 L 1200 mm Dimmable DALI Anthracite

F021B2MD033 - Anthracite

Luminaire for outdoor use for installation on the wall or ceiling with LED light source.

Central body in extruded aluminum, end cap in die-cast aluminum.

Optics made with constant pitch between the lenses to offer a homogeneous luminous flux even in case of multiple lamps installed in a continuous line.

High resistance external coating applied with a double layer of epoxy powders in accordance with the QUALICOAT standard. The first layer of epoxy powder gives chemical and mechanical resistance, the second finishing layer of polyester powder ensures resistance to UV rays and atmospheric agents.

The painted surfaces are treated with alkaline and acidic washes, then rinsed with demineralized water, subjected to a chemical conversion treatment to protect against oxidation.

Diffuser in sandblasted glass, screen-printed and glued to ensure a watertight seal.

The installation of the product requires use of steel brackets, to be ordered separately.

Integrated 120/240V power supply. SMART version available upon request (power 14W - flux -50% lm). 1-10V dimmable version upon request.

Mountings

Environment

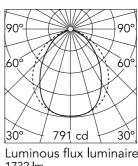
Quick Install In H2O Stop Version: prewired H2O Stop Plug&Play connector for an easy/rapid connection (connecting accessory to be ordered separately).

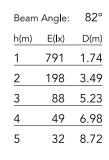
| Main specification |
|--------------------|
|--------------------|

| Lamp category | LED |
|----------------|-------|
| Power (W) | 27 |
| CCT (K) | 2700K |
| CRI | 80 |
| Net lumen (lm) | 1732 |

Optical

Lighting type LED type Light distribution Optical type Beam angle (°) Beam angle C90-270 (°) Direct Power I FD Symmetric Diffused light 90 90





1732 lm

| Electrical | | | | |
|--|---|-------------------------------|--------------|--|
| Frequency (Hz) Voltage (V) Dimmable Driver Driver type | 50-60 120-240 Yes Integrated Dimmable DALI 1 | Emergency Insulation class | Without I | |
| Physical | | | | |
| Color Orientation Weight (kg) | Anthracite Adjustable 4.31 | | | |

Note

Length (mm)

We recommend using a connection system with a degree of protection greater than or equal to the degree of protection of the luminaire.

During the installation and the maintenance of the fixtures it is important to be careful and avoid damages on the paint coating.

Damages on the coating exposed to outdoor conditions or water, could cause corrosion.

Chemical substances affect the anticorrosion covering protection.

1200

For LED fixtures, there is evidence that most of the damages are connected to electrical effects related to the insulations, which cause destructive electrical discharges

These effects are frequently caused by:

• over voltage coming from the mains' network where fixture is connected.

• electrostatic discharge (ESD) coming from the environment.

The use of a protective device against the overvoltage on the electrical installation is warmly suggest this helps to reduce the intensity of some of these phenomenon and prevent irreversible damages. The selection of the type of device to be used must be adjust on the electrical plant.







One pair of long brackets L 200 mm. Anthracite F1204033 One pair of short brackets L 80 mm. Anthracite F1203033 4 way junction box 5 poles IP68 (6-14 mm cables) F990C030000





5-pole plug&play connector + 5-pole cable, 5000 mm length. F021Z060000 Plug&play connector 5 poles F021Z040000