Ceiling and wall surface

Outdoor wet location



## Outgraze 50 Easy L 900 mm Dimmable DALI Deep Brown

F021G2LD018 - Deep Brown

Luminaire for outdoor use for installation on the wall or ceiling with LED light source.

Central body in extruded aluminum, end cap in die-cast aluminum.

Optics made with constant pitch between the lenses to offer a homogeneous luminous flux even in case of multiple lamps installed in a continuous line.

High resistance external coating applied with a double layer of epoxy powders in accordance with the QUALICOAT standard. The first layer of epoxy powder gives chemical and mechanical resistance, the second finishing layer of polyester powder ensures resistance to UV rays and atmospheric agents.

The painted surfaces are treated with alkaline and acidic washes, then rinsed with demineralized water, subjected to a chemical conversion treatment to protect against oxidation.

Mountings

Environment

Diffuser in sandblasted glass, screen-printed and glued to ensure a watertight seal.

LED

2700K

20

80

The installation of the product requires use of steel brackets, to be ordered separately.

Integrated 120/240V power supply.

Main specifications

Beam angle C90-270 (°)

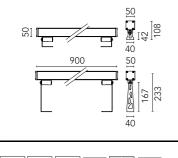
Lamp category

Power (W)

CCT (K) CRI

Quick Install In H2O Stop Version: prewired H2O Stop Plug&Play connector for an easy/rapid connection (connecting accessory to be ordered separately).

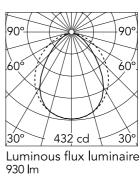
and the second		
and the set		Real Control of Contro
23		
		2
8.4		and the second second
	and a series of the	100
	(man man man	
and the second second		

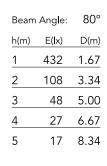




## Net lumen (lm) 930 Optical Lighting type LED type Light distribution Optical type Beam angle (°)

Direct Power LED Symmetric Diffused light 90 90





Electrical Frequency (Hz) 50-60 Without Emergency Voltage (V) 120-240 Insulation class T Dimmable Yes Driver Integrated Dimmable DALI Driver type 1

Physical		
Color	Deep Brown	
Orientation	Adjustable	
Weight (kg)	3.30	
Length (mm)	900	
•		

## Note

We recommend using a connection system with a degree of protection greater than or equal to the degree of protection of the luminaire.

During the installation and the maintenance of the fixtures it is important to be careful and avoid damages on the paint coating.

Damages on the coating exposed to outdoor conditions or water, could cause corrosion.

Chemical substances affect the anticorrosion covering protection.

For LED fixtures, there is evidence that most of the damages are connected to electrical effects related to the insulations, which cause destructive electrical discharges

These effects are frequently caused by:

• over voltage coming from the mains' network where fixture is connected.

• electrostatic discharge (ESD) coming from the environment.

The use of a protective device against the overvoltage on the electrical installation is warmly suggest this helps to reduce the intensity of some of these phenomenon and prevent irreversible damages. The selection of the type of device to be used must be adjust on the electrical plant.

## Outgraze 50 Easy L 900 mm Dimmable DALI Deep Brown







Plug&play connector 5 poles F021Z040000

4 way junction box 5 poles IP68 (6-14 mm cables) F990C030000

One pair of long brackets L 200 mm. Deep Brown F1204018





One pair of short brackets L 80 mm. Deep Brown F1203018 5-pole plug&play connector + 5-pole cable, 5000 mm length. F021Z060000