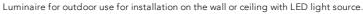




## Outgraze 50 Easy L 600 mm Dimmable DALI Deep Brown





Central body in extruded aluminum, end cap in die-cast aluminum.

Optics made with constant pitch between the lenses to offer a homogeneous luminous flux even in case of multiple lamps installed in a continuous line.

High resistance external coating applied with a double layer of epoxy powders in accordance with the QUALICOAT standard. The first layer of epoxy powder gives chemical and mechanical resistance, the second finishing layer of polyester powder ensures resistance to UV rays and atmospheric agents.

The painted surfaces are treated with alkaline and acidic washes, then rinsed with demineralized water, subjected to a chemical conversion treatment to protect against oxidation.

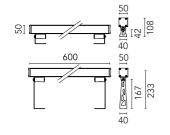
Diffuser in sandblasted glass, screen-printed and glued to ensure a watertight seal.

The installation of the product requires use of steel brackets, to be ordered separately. Integrated 120/240V power supply.

Quick Install In H2O Stop Version: prewired H2O Stop Plug&Play connector for an easy/rapid connection (connecting accessory to be ordered separately).







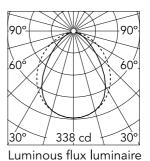


## Main specifications

Lamp category	LED	Mountings	Ceiling and wall surface
Power (W)	14.50	Environment	Outdoor wet location
CCT (K)	4000K		
CRI	80		
Net lumen (lm)	1290		

#### Optical

Lighting type Direct LED type Power LED Light distribution Symmetric Optical type Diffused light Beam angle (°) 90 Beam angle C90-270 (°) 90



728 lm

Beam	Beam Angle:	
h(m)	E( <b>l</b> ×)	D(m)
1	338	1.67
2	85	3.34
3	38	5.00
4	21	6.67
5	14	8.34

#### Electrical

Frequency (Hz)	50-60	Emergency	Without
Voltage (V)	120-240	Insulation class	1
Dimmable	Yes		
Driver	Integrated		
Driver type	Dimmable DALI		

1

### **Physical**

Color	Deep Brown
Orientation	Adjustable
Weight (kg)	1.65
Length (mm)	600

#### Note

We recommend using a connection system with a degree of protection greater than or equal to the degree of protection of the luminaire.

During the installation and the maintenance of the fixtures it is important to be careful and avoid damages on the

Damages on the coating exposed to outdoor conditions or water, could cause corrosion.

Chemical substances affect the anticorrosion covering protection.

For LED fixtures, there is evidence that most of the damages are connected to electrical effects related to the insulations, which cause destructive electrical discharges

These effects are frequently caused by:

- over voltage coming from the mains' network where fixture is connected.
- electrostatic discharge (ESD) coming from the environment.

The use of a protective device against the overvoltage on the electrical installation is warmly suggest this helps to reduce the intensity of some of these phenomenon and prevent irreversible damages. The selection of the type of device to be used must be adjust on the electrical plant.

# Outgraze 50 Easy L 600 mm Dimmable DALI Deep Brown







5-pole plug&play connector + 5-pole cable, 5000 mm length. F021Z060000

Plug&play connector 5 poles F021Z040000

4 way junction box 5 poles IP68 (6-14 mm cables) F990C030000





One pair of long brackets L 200 mm. Deep Brown F1204018 One pair of short brackets L 80 mm. Deep Brown F1203018