
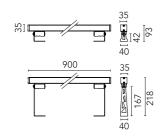
Ceiling and wall surface Outdoor wet location











Outgraze 35 L 900 mm Deep Brown



F020A3CH018 - Deep Brown

Luminaire for outdoor use for installation on the wall or ceiling with LED light source.

Central body in extruded aluminum, end cap in die-cast aluminum.

Optics made with constant pitch between the lenses to offer a homogeneous luminous flux even in case of multiple lamps installed in a continuous line.

High resistance external coating applied with a double layer of epoxy powders in accordance with the QUALICOAT standard. The first layer of epoxy powder gives chemical and mechanical resistance, the second finishing layer of polyester powder ensures resistance to UV rays and atmospheric agents.

The painted surfaces are treated with alkaline and acidic washes, then rinsed with demineralized water, subjected to a chemical conversion treatment to protect against oxidation.

Diffuser in extra clear transparent glass, and glued to ensure a watertight seal.

The installation of the product requires use of steel brackets, to be ordered separately.

48V remote power supply to be ordered separately. SMART version available upon request (power 11W - flux -50%

Mountings

1732 lm

Emergency

Environment

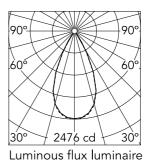
Standard Version: 1000 mm lenght prewired cable (connecting accessory to be separately ordered).

Main specifications

Lamp category	LED
Power (W)	18
CCT (K)	3000K
CRI	80
Net lumen (lm)	1732

Optical

Lighting type	Direct
LED type	Power LED
Light distribution	Symmetric
Optical type	Flood
Beam angle (°)	59
Beam angle C90-270 (°)	59



n(r	m)	D(m)
1	2476	0.94
2	619	1.89
3	275	2.83
4	155	3.77
5	99	4.72

Beam Angle:

Electrical

Frequency (Hz)	50-60
Voltage (V)	48
Dimmable	Yes
Driver	Remote
Driver type	Dimmable DALI
	PWM, Dimmable
	1-10 PWM

Without Insulation class

Physical

Color	Deep Brown
Orientation	Adjustable
Weight (kg)	2.32
Length (mm)	900

Note

We recommend using a connection system with a degree of protection greater than or equal to the degree of protection of the luminaire.

During the installation and the maintenance of the fixtures it is important to be careful and avoid damages on the paint coating.

Damages on the coating exposed to outdoor conditions or water, could cause corrosion.

Chemical substances affect the anticorrosion covering protection.

For LED fixtures, there is evidence that most of the damages are connected to electrical effects related to the insulations, which cause destructive electrical discharges

These effects are frequently caused by:

- over voltage coming from the mains' network where fixture is connected.
- electrostatic discharge (ESD) coming from the environment.

The use of a protective device against the overvoltage on the electrical installation is warmly suggest this helps to reduce the intensity of some of these phenomenon and prevent irreversible damages. The selection of the type of device to be used must be adjust on the electrical plant.

Outgraze 35 L 900 mm Deep Brown







One pair of long brackets L 200 mm. Deep Brown F1204018 1-10V PWM control interface 48Vdc 120W IP20. Power supply not included F990B15A000 One pair of short brackets L 80 mm. Deep Brown F1203018







3/4 way terminal block 4 poles IP68 H2O stop. (ø5,5÷12mm cable) F990C010000 DALI PWM control interface 48Vdc 120W IP20. Power supply not included F990B08A000 Power supply 48V 240W /110-240V single output DIN RAIL. RF25746





2 way terminal block 4 poles IP68 H20 stop. (ø5,5÷12mm cable) F990C00A000

Power supply 48V 60W / 110-240V IP67 Class II selv eq. RF25753