Ceiling and wall surface

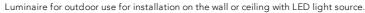
Outdoor wet location







F020G2JH018 - Deep Brown



Central body in extruded aluminum, end cap in die-cast aluminum.

Optics made with constant pitch between the lenses to offer a homogeneous luminous flux even in case of multiple lamps installed in a continuous line.

High resistance external coating applied with a double layer of epoxy powders in accordance with the QUALICOAT standard. The first layer of epoxy powder gives chemical and mechanical resistance, the second finishing layer of polyester powder ensures resistance to UV rays and atmospheric agents.

The painted surfaces are treated with alkaline and acidic washes, then rinsed with demineralized water, subjected to a chemical conversion treatment to protect against oxidation.

> Mountings Environment


Diffuser in sandblasted glass, screen-printed and glued to ensure a watertight seal.

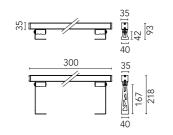
The installation of the product requires use of steel brackets, to be ordered separately.

24V remote power supply to be ordered separately. Dimmable PWM luminaires.

Standard Version: 1000 mm lenght prewired cable (connecting accessory to be separately ordered).









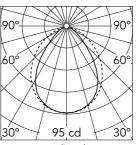
## Main specifications

Lamp category	LED
Power (W)	4.50
CCT (K)	2700K
CRI	80
Net lumen (lm)	190

Lamp category	LED
Power (W)	4.50
CCT (K)	2700K
CRI	80
Net lumen (lm)	190

#### Optical

Direct
Power LED
Symmetric
Diffused light
90
90



,50		,,	cu	_\_	- 50	V
Lumir	ous	: flu	ux l	umi	inair	Э
190 lm						

Without

Beam Angle:		78°
h(m)	E(lx)	D(m)
1	95	1.62
2	24	3.23
3	11	4.85
4	6	6.46
5	4	8.08

### Electrical

Frequency (Hz)	50-60	Emergency
Voltage (V)	24	Insulation class
Dimmable	Yes	
Driver	Remote	
Driver type	Dimmable DALI	
	PWM, Dimmable	

1-10 PWM

### **Physical**

Color	Deep Brown
Orientation	Adjustable
Weight (kg)	0.8
Length (mm)	300

We recommend using a connection system with a degree of protection greater than or equal to the degree of protection of the luminaire.

During the installation and the maintenance of the fixtures it is important to be careful and avoid damages on the

Damages on the coating exposed to outdoor conditions or water, could cause corrosion.

Chemical substances affect the anticorrosion covering protection.

For LED fixtures, there is evidence that most of the damages are connected to electrical effects related to the insulations, which cause destructive electrical discharges

These effects are frequently caused by:

- over voltage coming from the mains' network where fixture is connected.
- electrostatic discharge (ESD) coming from the environment.

The use of a protective device against the overvoltage on the electrical installation is warmly suggest this helps to reduce the intensity of some of these phenomenon and prevent irreversible damages. The selection of the type of device to be used must be adjust on the electrical plant.

# Outgraze 35 Easy L 300 mm Deep Brown







2 way terminal block 4 poles IP68 H20 stop. (ø5,5÷12mm cable) F990C00A000 3/4 way terminal block 4 poles IP68 H2O stop. (ø5,5÷12mm cable) F990C010000 One pair of short brackets L 80 mm. Deep Brown F1203018







One pair of long brackets L 200 mm. Deep Brown F1204018 Power supply 24Vdc 50W / 120-240V IP67 Class II selv. Non Dimmable RF25755

Power supply 24Vdc 70W / 220-240V IP67 Class II selv. Non Dimmable RF25749







DALI PWM control interface 24Vdc 120W IP20. Power supply not included F990B07A000 1-10V PWM control interface 24Vdc 120W IP20. Power supply not included F990B14A000 Power supply 24Vdc 100W / 120-240V IP67 Class II selv.Non Dimmable RF25756