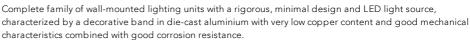






F015E43D018 - Deep Brown



Available in two sizes and different finishes with a double layer of powder coating according to the QUALICOAT standard. The first layer of epoxy powder confers chemical and mechanical resistance. The second layer, a polyester powder finish, ensures resistance to UV rays and corrosive atmospheric agents. The painted surfaces are treated with alkiline and acid washes, rinsed with demineralized water, and subjected to chemical conversion treatment to protect against rust.

The Primer version is painted after installation with normal water-based finishes (tempera, stucco, water-based paint) to guarantee flawless integration with the building.

The anchoring hardware is made of AISI 316L stainless steel.

The diffuser is perfectly flush with the decorative band and is made of transparent, UV-stabilized polycarbonate. The asymmetric reflecting screen is made of very pure aluminium that has been oxidized and shined. It holds the LED light source in a recessed position to reduce direct glare.

The asymmetrical optical unit guarantees a vast range of lighting characteristics. The single-emission version directs light upwards or downwards and the dual-emission version directs light in both directions. Each is available in two different technical lighting options: a focused wash of light on the wall (wall-washer) or asymmetrical lighting. For example, with use of the upwards-directed version in porticos or entrance halls, the ceiling itself becomes a diffuser, affording maximum comfort.

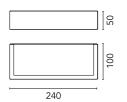
LED light source included. Integrated 220-240V ON/OFF and 1-10V or DALI dimmable electrical power. Equipped with double cable gland for electrical connection.

> Mountings Environment

110V version upon request.









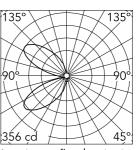
Main specifications

| Lamp category | LED |
|----------------|-------|
| Power (W) | 10.5 |
| CCT (K) | 4000K |
| CRI | 80 |
| Net lumen (lm) | 2×489 |

| Power (W) | 10.5 |
|----------------|-------|
| CCT (K) | 4000K |
| CRI | 80 |
| Net lumen (lm) | 2x489 |
| | |

Optical

| Lighting type | Indirect, Direc |
|----------------------------|-----------------|
| LED type | Power LED |
| Light distribution | Asymmetric |
| Optical type | Asymmetric |
| Beam angle (°) | 45 |
| Beam angle C90-270 (°) | 90 |
| Beam angle ind (°) | 45 |
| Beam angle ind C90-270 (°) | 90 |
| | |



Luminous flux luminaire 1020 lm

Emergency Insulation class Without

| Beam A | : 46 | |
|--------|-------|-------|
| h(m) | E(lx) | D(m |
| 1 | 356 | 2.69 |
| 2 | 89 | 5.39 |
| 3 | 40 | 8.08 |
| 4 | 22 | 10.77 |
| 5 | 14 | 13.47 |

Outdoor wet location

Electrical

| Frequency (Hz) | 50-60 |
|----------------|---------------|
| Voltage (V) | 220-240 |
| Dimmable | Yes |
| Driver | Integrated |
| Driver type | Dimmable DALI |
| | 4 |

Physical

Color Deep Brown Orientation Fixed Weight (kg) 0.8

Note

We recommend using a connection system with a degree of protection greater than or equal to the degree of protection of the luminaire.

During the installation and the maintenance of the fixtures it is important to be careful and avoid damages on the

Damages on the coating exposed to outdoor conditions or water, could cause corrosion.

Chemical substances affect the anticorrosion covering protection.

 over voltage coming from the mains' network where fixture is connected.
 electrostatic discharge (ESD) coming from the environment.

The use of a protective device against the overvoltage on the electrical installation is warmly suggest this helps to reduce the intensity of some of these phenomenon and prevent irreversible damages. The selection of the type of device to be used must be adjust on the electrical plant.

Mile Wall 2 Washer Up & Down Dimmable DALI



S.P.D. (SURGE PROTECTION DEVICE) F990E00A000