

### Giulia 300 Dimmable Dali

544004-300.1 - White

Round luminaire for installation on wall or ceiling - surface mounted.

Configuration: die-cast aluminium structure and frame, EN AB-47100 alloy (low copper content). Polycarbonate diffuser: opal with satin finish.

Double layer coating for high resistance to corrosion: the aluminium components are painted with a double coat using powders that are compliant with QUALICOAT standards: a first layer of epoxy powder (with excellent chemical and mechanical resistance) and a second finishing layer of polyester powder (resistant to UV rays and atmospheric agents). The entire painting process of the aluminium fitting starts from components that have been sandblasted in advance to make the surface more porous and increase the adherence of the paint. Ares effects alkaline and acid washing to clean the surfaces completely, then rinses with demineralised water to remove any residue particles, subsequently a chemical conversion treatment is done to protect against rusting.

In compliance with EN60598-1 standards

Class of insulation: I

Installation: the luminaire is equipped with two cable holders and a three-pole quick-connection terminal. Giulia  $\emptyset$ 200 and  $\emptyset$ 300: 5mm<  $\emptyset$  <10mm cables.

Giulia  $\emptyset$ 400: 6mm<  $\emptyset$  <13mm cables. Outdoor use requires suitable flexible cables assuring the watertightness of the cable holder.

During the installation and the maintenance of the fixtures it is important to be careful and avoid damages on the paint coating.

Damages on the coating exposed to outdoor conditions or water, could cause corrosion.

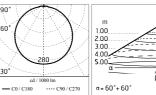
Chemical substances affect the anticorrosion covering protection.

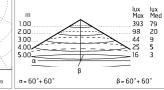
### Main specifications

Power (W)	14.3	Mountings
System power (W)	15.5	Environment
CCT (K)	3000K	
CRI	80	
Net lumen (lm)	1237	

#### Optical

Lighting type	Direct
LED type	Power LED
Light distribution	Symmetric
Optical type	Diffused light





Ceiling and wall surface

Outdoor

#### Electrical


Frequency (Hz)	50-60	Insulation class	
Voltage (V)	220-240		
Dimmable	Yes		
Driver type	Electronic		
	dimmable DALI		

Without

# Emergency Physical

Color White

# Giulia 300 Dimmable Dali



SPD (Surge Protection Device) 237