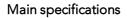



Diffused LED light module to be installed in The Infra-Structure.

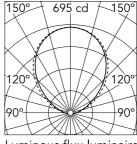


Number of heads CRI Lamp category LED Net lumen (lm) 1624 Power (W) 30W Mountings Track

System power (W) 30 Environment Indoor dry location CCT (K) 3000K







Beam Angle:		93°
h(m)	E(lx)	D(m)
1	695	2.12
2	174	4.25
3	77	6.37
4	43	8.50
5	28	10.62

Luminous flux luminaire 1624 lm

Insulation class

Electrical

48
Yes
Remote
excluded
Dimmable
Casambi
Without



Note

Color	White
Orientation	Fixed
Weight (kg)	1
Length (mm)	1244
Lifespan (L70 B10)	L80B50

System turning fastening elements 0° - 90° with a magnetic connection and mechanic security bock for a transversally installation between two lines of the profile. The Light Tube are only fed by one od the ends and do not communicate current through the other end. The control system with the Casambi version of light fixtures is directly and individually regulated wirelessly using the application FLOS Control® by Casambi.



205 15 0	;	1i0
н —		
ø30	1200	
	1244	· ·

