



09.8108.WA.CB - Textured White

Spotlight to be installed on 3-phase track with LED light source. 220- 240V, 50-60Hz power supply integrated. To be used with The Tracking Power profiles.

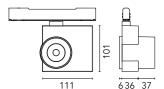
Main specifications

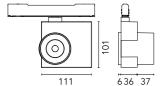
Number of heads	1
Lamp category	LED
Power (W)	20W
CCT (K)	3500K
CRI	97

1403 Net lumen (lm) Mountings Track

Environment Indoor dry location





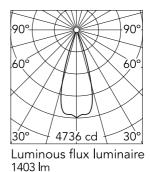






Optical

Lighting type	Direct
LED type	LED array
Light distribution	Symmetric
Optical type	Flood
Beam angle (°)	34
Beam angle C90-270 (°)	34
UGRL	3
Efficiency (lm/W)	70.15



h(m)	E(lx)	D(m)
1	4736	0.61
2	1184	1.21
3	526	1.82
4	296	2.42
5	189	3.03

Beam Angle:

34°

Electrical

Frequency (Hz) Voltage (V)	50/60 220-240	Emergency Insulation class	With
Dimmable	Yes		
Driver	Integrated		
Driver type	Dimmable		
••	Casambi		

Physical

Color	Textured White	Spot diameter (mm) 60
Orientation	Adjustable	Length (mm) 111
Weight (kg)	0.57	Lifespan (L70 B10) L80B50
Tilt (°)	90	
Rotation (°)	360	

Note

The control system with the Casambi version of light fixtures is directly and individually regulated wirelessly using the application FLOS Control® by Casambi.

Camera 60 Casambi integrated



Honeycomb 08.0176.14